Clearance Publish

Clearance = 100mm

Clearance Computation Specification				
Products Selected		Value	Status	
AT612432MQ - All BML support in Sec.13	ATCNMA_0009 – END CAP ALIGNMENT SIDE "A" - SIMPLE 3-D MODEL ATCNMA_0010 – END CAP ALIGNMENT SIDE "C" - SIMPLE 3-D MODEL ATCVHB_0005 – EXTREMITY PAIR OF FEET A4 - DETAILED MODEL FOR STANDARDS ATCVHB_0005 M – EXTREMITY PAIR OF FEET C4 - DETAILED MODEL FOR STANDARDS	22.7 mm 22.7 mm Contact Contact	Not inspected Not inspected Not inspected Not inspected	





Contact Publish

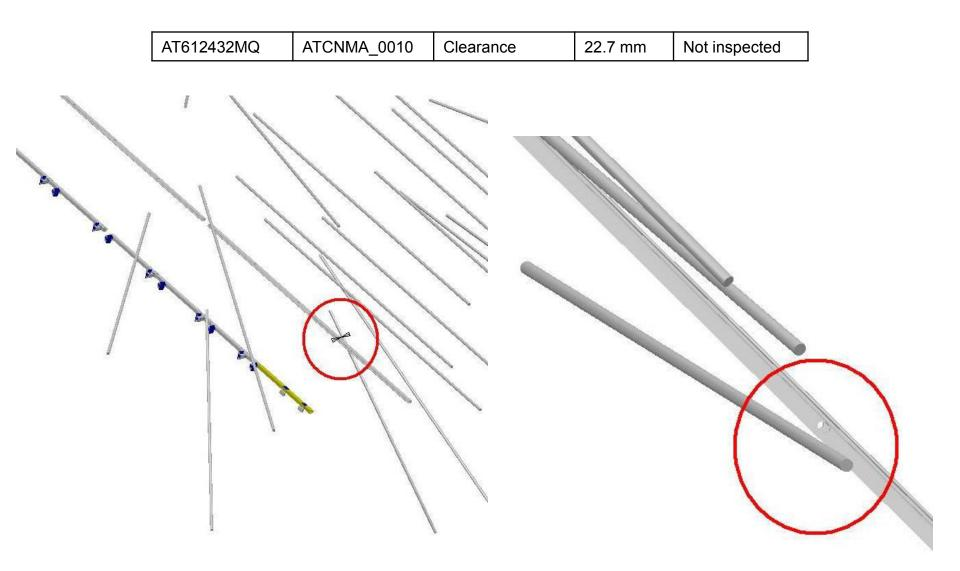
Contact Computation Specification			
Products Selected			
AT612432MQ - All BML support in Sec.13 ATCNMA_0009 – END CAP ALIGNMENT SIDE "A" - SIMPLE 3-D MODEL			

SIDE A, Sector 13



Contact Publish

Contact Computation Specification			
Products Selected			
AT612432MQ - All BML support in Sec.13 ATCNMA_0010 – END CAP ALIGNMENT SIDE "C" - SIMPLE 3-D MODEL			



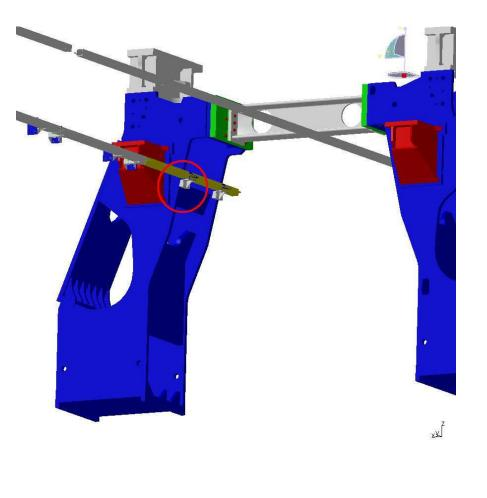
Created by Lasha Sharmazanashvili 2 / 05 / 2005

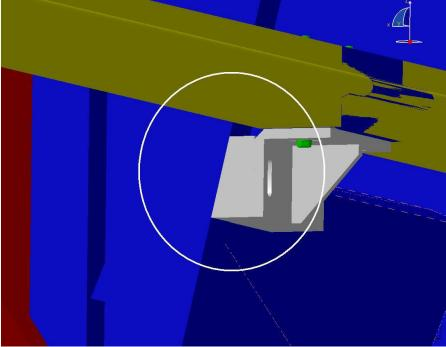


Contact Publish

Contact Computation Specification			
Products Selected			
AT612432MQ - All BML support in Sec.13ATCVHB_0005 - EXTREMITY PAIR OF FEET A4 - DETAILED MODEL FOR STANDARDS			

AT612432MQ	ATCVHB_0005	Contact	-	Not inspected
------------	-------------	---------	---	---------------





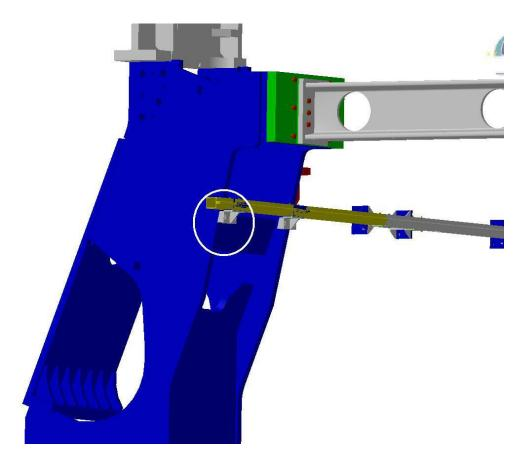
Created by Lasha Sharmazanashvili 2 / 05 / 2005

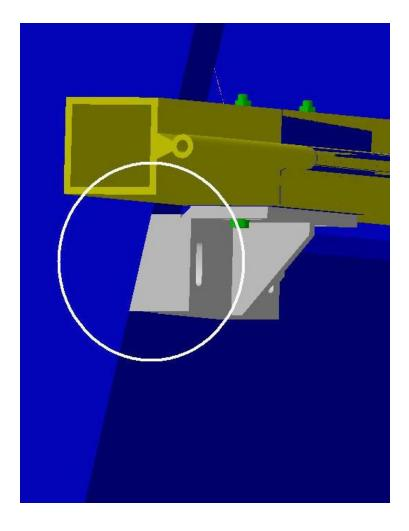


Contact Publish

Contact Computation Specification		
Products Selected		
AT612432MQ - All BML support in Sec.13ATCVHB_0005 M - EXTREMITY PAIR OF FEET C4 - DETAILED MODEL FOR STANDARDS		

AT612432MQ	ATCVHB_0005 M	Contact	-	Not inspected
------------	---------------	---------	---	---------------





SIDE C, Sector 13